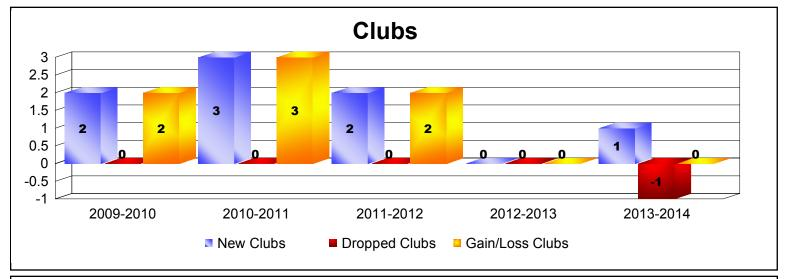
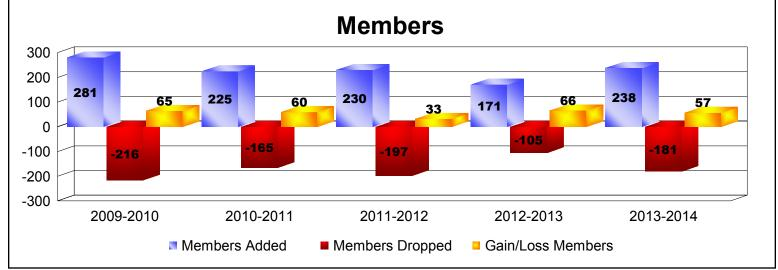
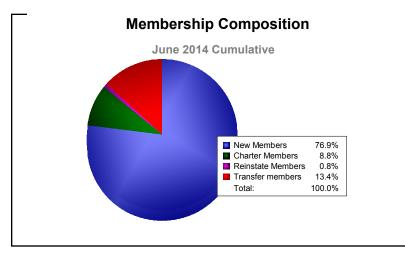
District 102 W

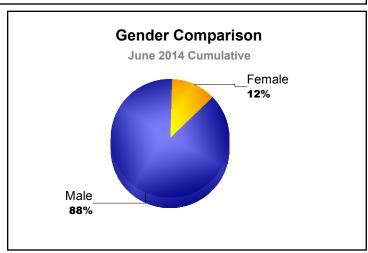
As of June 2014 Cumulative

| Year | New Clubs | Dropped Clubs | Gain/ Loss Clubs | New Members | Charter Members | Reinstate Members | Transfer Members | Total Member Added | Total Members Dropped | Gain/ Loss Members |
|-----------|--------------|------------------|------------------------|----------------|--------------------|----------------------|---------------------|--------------------------|-----------------------------|--------------------------|
| 2009-2010 | 2 | 0 | 2 | 216 | 55 | 3 | 7 | 281 | -216 | 65 |
| 2010-2011 | 3 | 0 | 3 | 149 | 66 | 6 | 4 | 225 | -165 | 60 |
| 2011-2012 | 2 | 0 | 2 | 177 | 42 | 1 | 10 | 230 | -197 | 33 |
| 2012-2013 | 0 | 0 | 0 | 165 | 0 | 2 | 4 | 171 | -105 | 66 |
| 2013-2014 | 1 | -1 | 0 | 183 | 21 | 2 | 32 | 238 | -181 | 57 |
| Average | 2 | 0 | 1 | 178 | 37 | 3 | 11 | 229 | -173 | 56 |









MBR0065 Page 1 of 1 9/2/2014 12:29:23PM